

ARCHITECTURAL GLAZING SYSTEMS

Capral's signature range of architectural and commercial high performance window and door systems.



Our obsession with precision and flawless motion makes Artisan quietly the best and smoothest folding door system




Artisan incorporates a technologically advanced folding door system that surpasses that of ordinary bi-folds on the market.

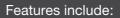
It moves and feels like no other, because it's made like no other. At the heart of it all – Effortless Motion Technology (emt), Capral's AGS 'Smart Hinge' and 'Easy Gliding' Channel help make Artisan simply the

The Artisan folding door combines aluminium with high quality 316 marine grade stainless steel components. The integrated folding door system has excellent weather tightness, security, environmental performance, structural performance, size and function including internal and external 90° corners.


Designed and tested to comply with Australian Standard AS2047.







- Super strong head (1)
- Heavy duty roller, capable of taking 75kg load per panel (2)
- AGS 'Smart Hinge' using 316 marine grade stainless steel (3)
- AGS 'Smart Groove' technology for superior fabrication (4)
- AGS multi-point locking system (5)
- Sill options including channel, flat and high performance (6)
- AGS 'Easy Gliding' Channel (7)
- Slim operating handle with adjustable positioning height
- Lockable twin bolt mechanisms for additional security
- Up to 4 point locking system allowing dual side entry
- Accepts single, thick and double glazing



artisan fully complimented by a range of AGS systems

The Artisan folding door is backed with full technical detail, supporting and assisting architects and designers to accurately specify Artisan products into project work. To view the full range of AGS products plus gain access to Capral's CAD files and technical manual library, visit capral.com.au

900 High Performance Sliding Door

Performance with style – Experience the ultimate in architectural design, high performance weathering, low air infiltration, commercial strength and functional versatility.

950 High Performance Sliding Window

Partnering simplicity with performance – Architectural style coupled with commercial quality and designe hardware to produce a system ideal for a wide range of applications.

Euro Tilt & Turn

When functionality counts – Providing both ventilation and ease of access for cleaning, European Tilt & Turn technology provides an ideal solution for a common problem.

Architectural Framing Systems

To suit your project needs – A wide range of framing systems to meet your project requirements including centre and front glazing, acoustic glazing, secondary glazing and wide pocket frames. Available in single and double glazing and compatible with the AGS family of products.

Architectural Projection and Sliding Windows

Both function and form – A window to suit every project, the AGS range of awning, casement, sliding and double hung windows offer commercial quality coupled with architectural styling.

Architectural Doors

Dependable – A range of entry doors to suit your requirements including hinge, pivot and sliding doors. Offering functionality, flexibility, style, dependability and compatibility with the latest hardware innovations.

Louvres and Louvre Suites

A breath of fresh air – From operable systems through to fixed extruded louvres, the AGS louvre range can provide a breath of fresh air to your next architectural or commercial project.











Contact your local AGS dealer for further details



JOHNFIELD PTY LTD T/AS 34 COOK ST BUSSELTON WA 6280 ABN 12 127 692 291 08 9754 1211

sales@busseltonwindows.com.au



www.capral.com.au | phone: 1300 366 517

